

# RI Drought Steering Committee NWS Update

Tuesday September 13th 2022

Prepared by: National Weather Service Boston/Norton, MA

### Drought Indices from RI Water 2030



## Boston/Norton MA WEATHER FORECAST OFFICE

Rhode Island Water 2030
State Guide Plan 721
Part 3

#### **Table 2, Rhode Island Drought Indices and Phases**

Drought Phase	Palmer Drought Index +	Crop Moisture Index	Precipitation +	Ground Water** +	Stream flow +	Reservoirs**
Normal	-1.0 to -1.99	0.0 to -1.0	Slightly Dry	1 month below normal 1 month below normal	2 consecutive months below normal	Reservoir levels at or near normal for the time of year
Advisory	-2.0 to -2.99	-1.0 to -1.9 Abnormally Dry	2 month cumulative below 65% of normal	At least 2 out of 3 months below normal	3 consecutive months below normal	Small index Reservoirs below normal
Watch	-3.0 to -3.99	-2.0 to –2.9 Excessively Dry	1 of the following criteria met: 3 month cum. <65% or 6 month cum. <70% or 12 month cum. <70%	4-5 consecutive months below normal	At least 4 out of 5 consecutive months below normal	Medium index Reservoirs below normal
Warning	-4.0 and below	> -2.9 Severely Dry	2 out of 3 of the above criteria met: 3 month cum. <65% and 6 month cum. <65% or 6 month cum. <65% and 12 month cum. <65%	6-7 consecutive months below normal observation wells recording monthly record lows	At least 6 out of 7 consecutive months below normal	Large index reservoirs below normal
Emergency	-4.0 and below	> -2.9 Severely dry	Same criteria as Warning and Previous month was Warning or Emergency	>7 months below normal Observation wells recording monthly record lows	>7 months below normal	Continuation of previous month's conditions

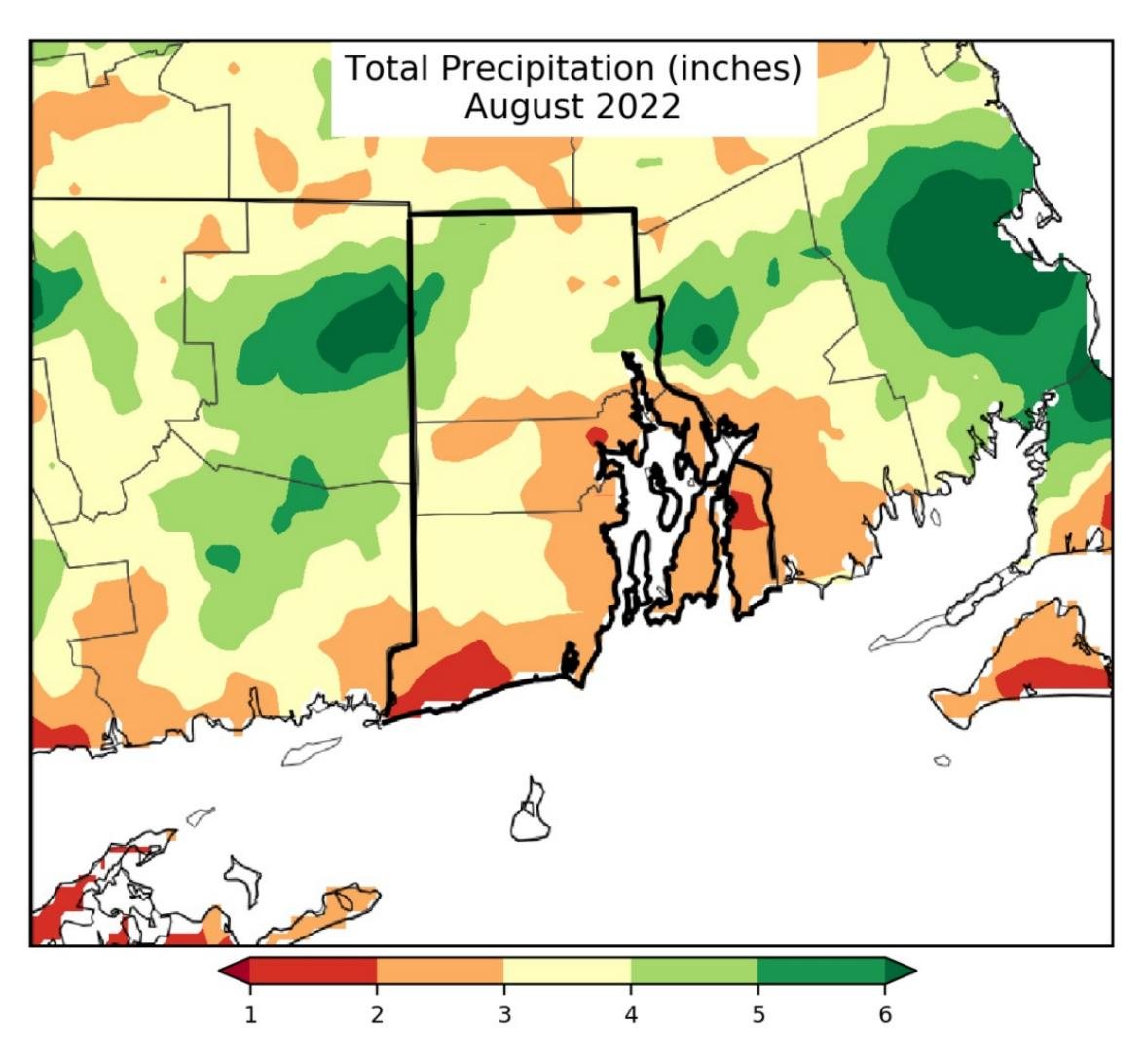
### August 2022 Rainfall and Departure

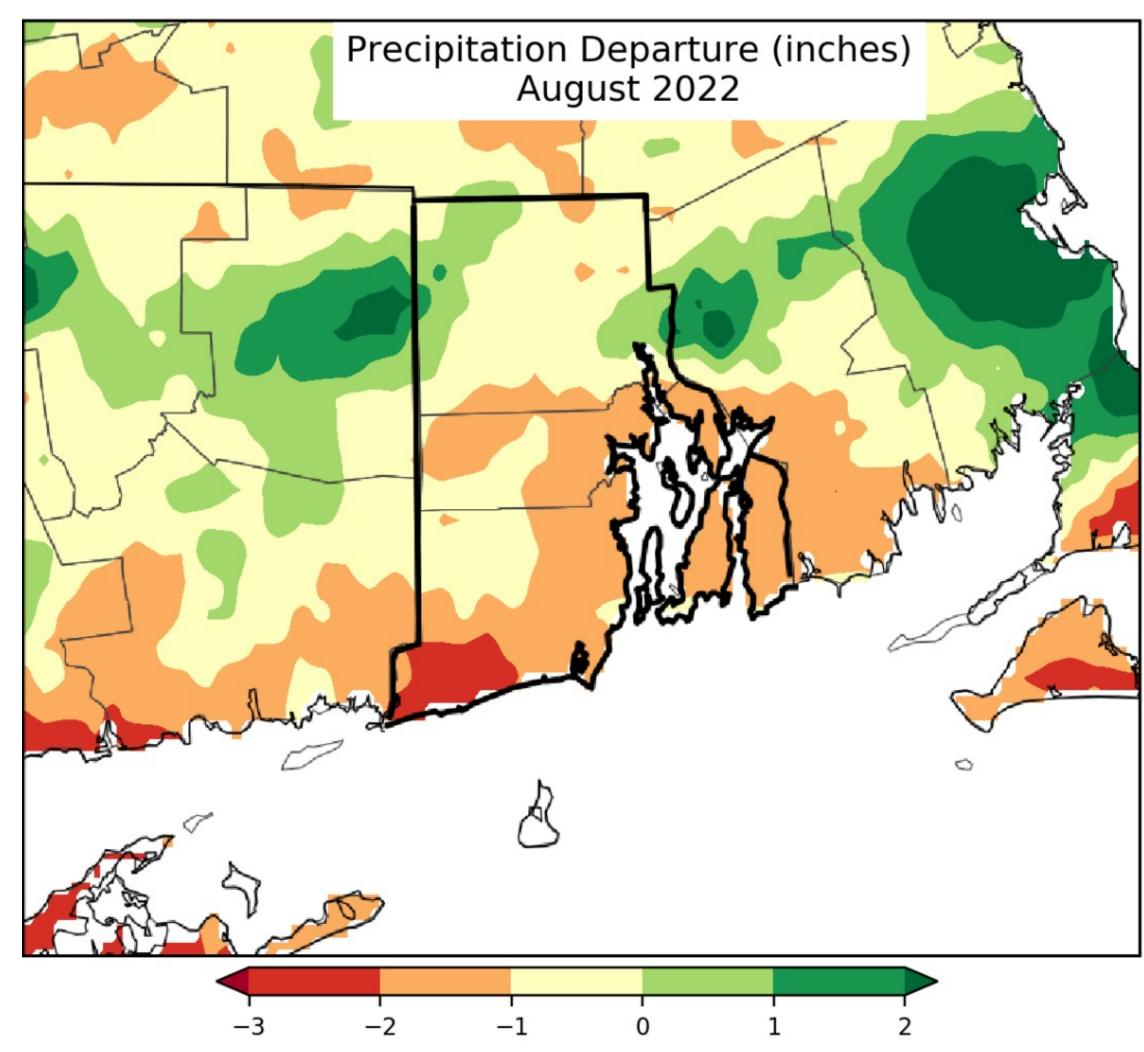


### Boston/Norton MA

WEATHER FORECAST OFFICE

Generally 2 to 4 inches across RI with isolated higher and lower amounts

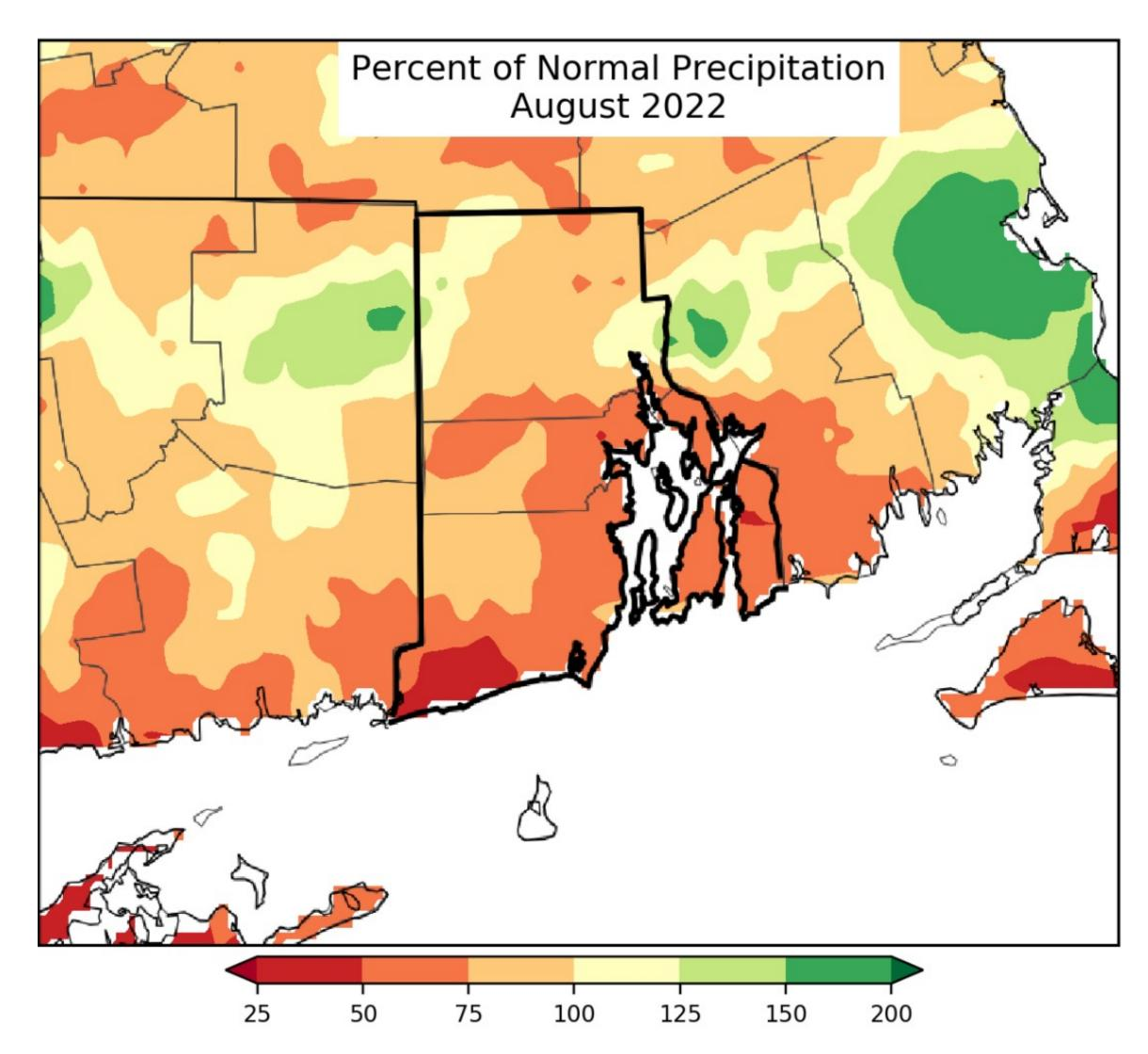


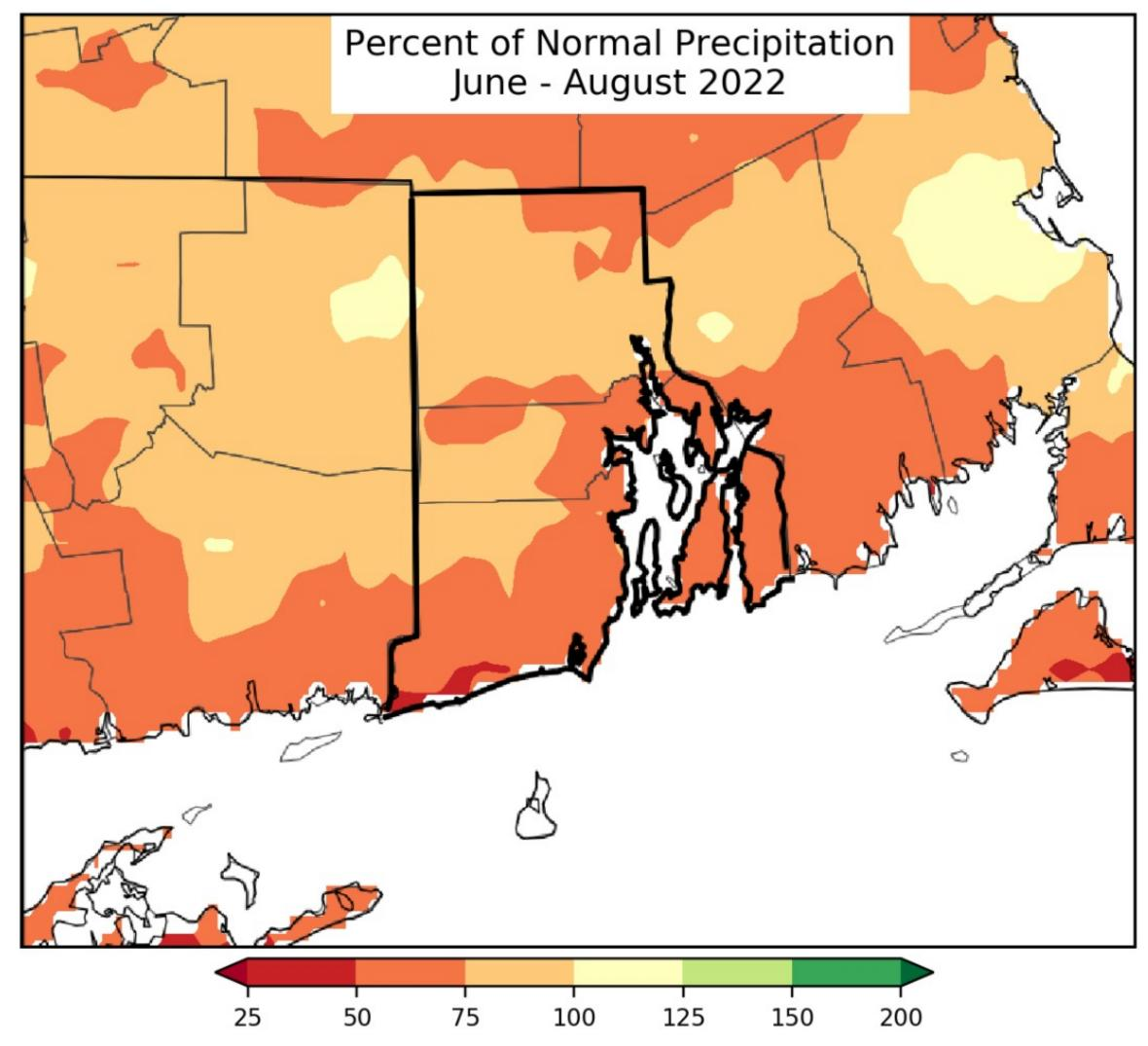


### August and June-August Percent of Norm

#### Boston/Norton MA

WEATHER FORECAST OFFICE



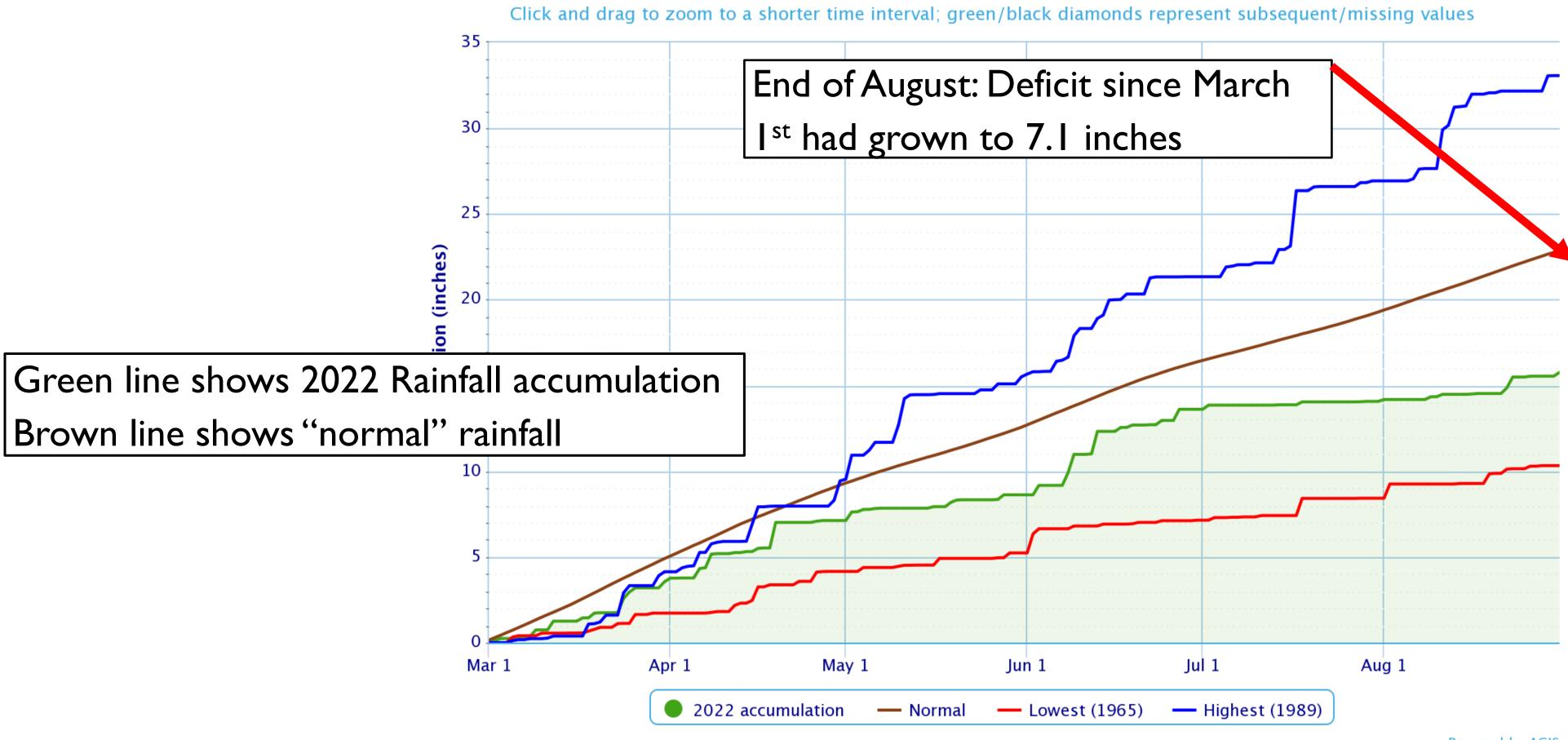


#### Rainfall Profile: Providence

Spring through June: Periods where it would dry out, then recover to some degree.

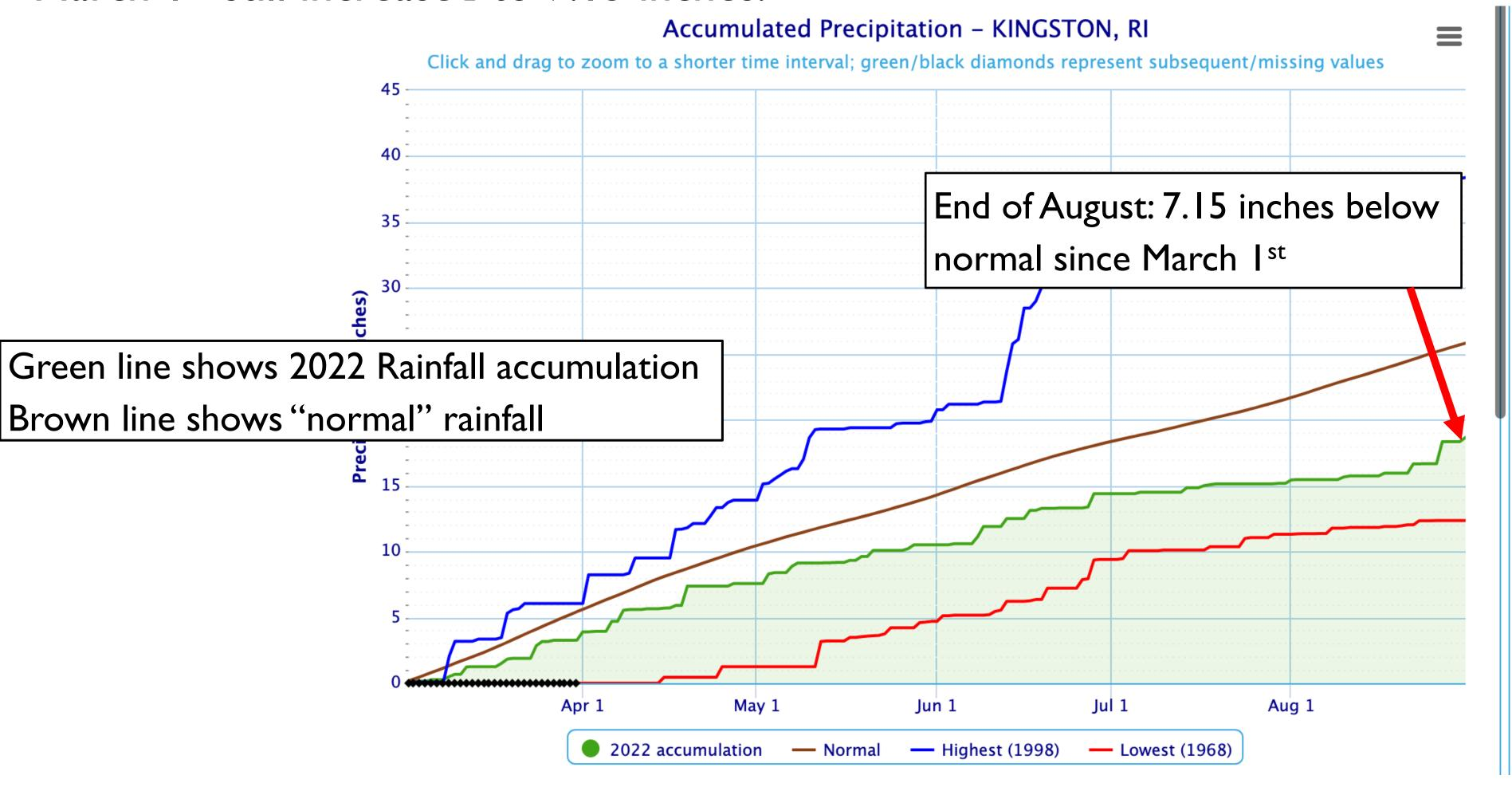
Then exceptionally low rainfall during July with high heat brought a rapid intensification of dryness.





Much appreciation to the Kingston RI Cooperative Weather Observers!

Some beneficial rainfalls were observed in Kingston toward the end of August, put the deficit since March 1st still increased to 7.15 inches.



### August and July/August Rainfall by Region



#### Boston/Norton MA

WEATHER FORECAST OFFICE

RI 1-month Aug 2022	Rainfall	Departure	Percent	Normal
Northwest	4.25	-0.26	94	4.51
Northeast	4.18	0.17	104	4.01
Central West	2.18	-2.10	51	4.28
Central East	2.66	-1.35	66	4.01
Eastern	2.40	-1.43	63	3.83
Southern	2.65	-1.37	66	4.02
New Shoreham	4.20	0.00	100	4.20

Large spread in precipitation distribution due to a couple of generous thunderstorm events

RI 2-month Jul-Aug 22	Rainfall	Departure	Percent	Normal
Northwest	6.55	-1.53	81	8.08
Northeast	6.10	-1.52	80	7.62
Central West	3.05	-4.69	39	7.74
Central East	3.46	-3.70	48	7.16
Eastern	2.87	-4.01	42	6.88
Southern	3.41	-3.93	46	7.34
New Shoreham	5.66	-1.50	79	7.16

Central, Eastern,
Southern,
Drought Regions <50%
of normal:

Drought Advisory Level For rainfall

### 3 and 6-Month Rainfall by Region



# Boston/Norton MA WEATHER FORECAST OFFICE

RI 3-month Jun-Aug 22	Rainfall	Departure	Percent	Normal
Northwest	10.62	-1.98	84	12.60
Northeast	9.73	-2.30	81	12.03
Central West	8.23	-3.72	69	11.95
Central East	8.06	-3.13	72	11.19
Eastern	6.49	-4.05	62	10.54
Southern	7.09	-4.12	63	11.21
New Shoreham	7.46	-3.48	68	10.94

RI 6-month Mar-Aug 22	Rainfall	Departure	Percent	Normal
Northwest	18.99	-7.28	72	26.27
Northeast	18.17	-7.01	72	25.18
Central West	17.31	-8.13	68	25.44
Central East	16.59	-7.75	68	24.34
Eastern	15.90	-7.22	69	23.12
Southern	17.26	-7.18	71	24.44
New Shoreham	17.52	-5.96	75	23.48

Eastern and Southern
Drought Regions <65% of
3 month normal:

Central West/East <70% of 6 month normal

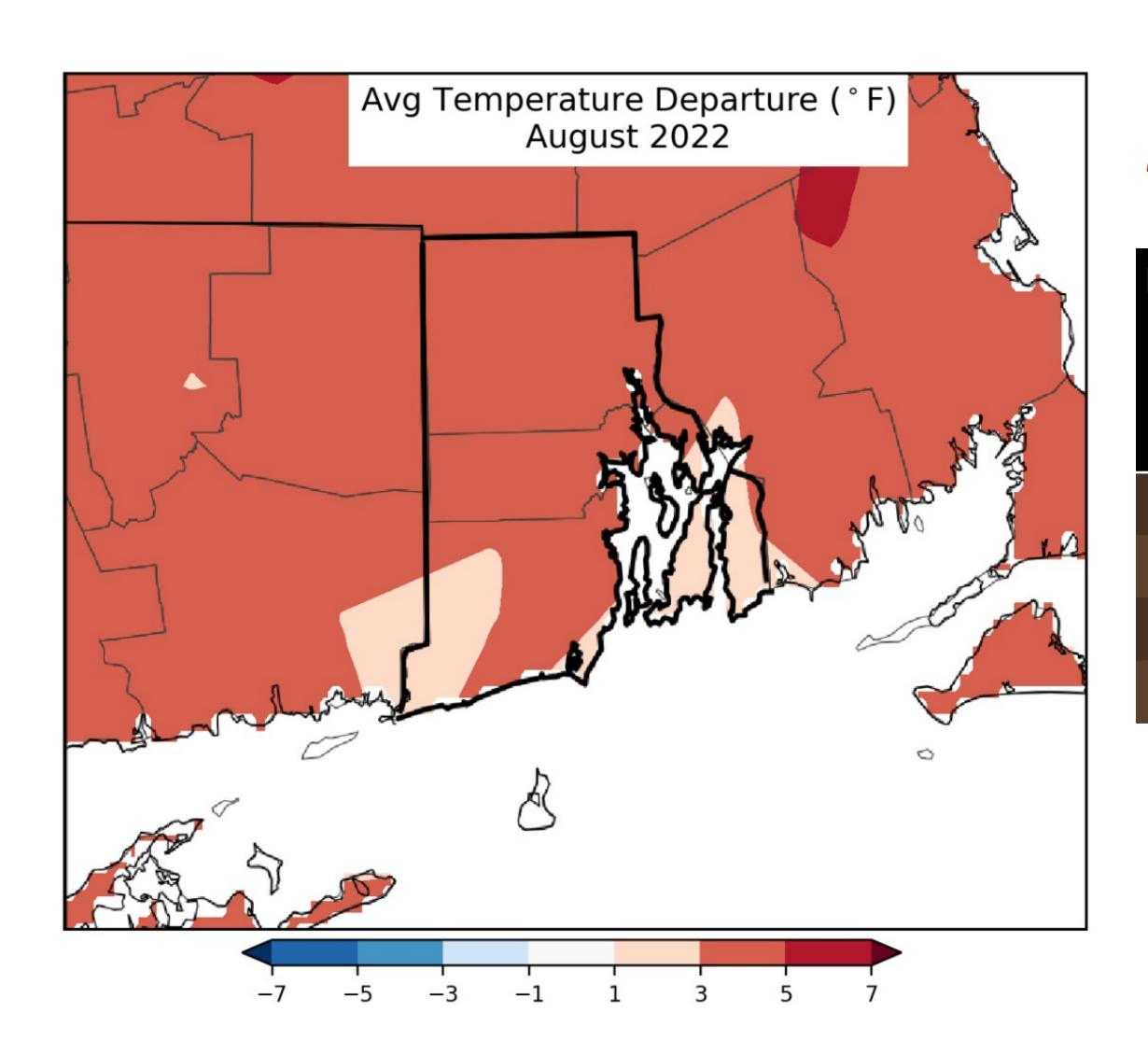
Drought Watch Level For rainfall

Eastern Drought
Region <70% of
Normal for 6 months &
<65% of normal for 3 months:
Meets Drought Warning
Criteria for Precipitation

### August 2022 Top Warmest July Rankings



# Boston/Norton MA WEATHER FORECAST OFFICE



#### Rankings are preliminary until assessed and verified by NCEI

Location	Warmest August Ranking	Temperature Departure from Normal Degrees F	Records go back to
Providence	1st	+4.0	1904
Kingston	2 <sup>nd</sup>	+3.5	1893
Block Island	-		_
North Foster	-	-	_

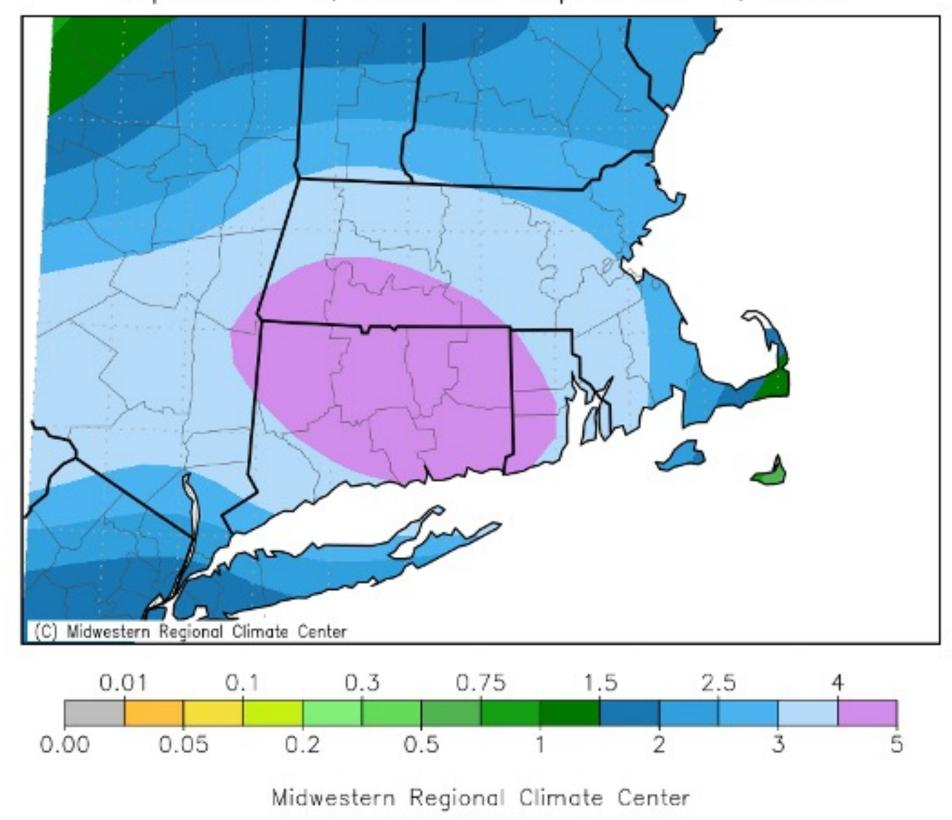
### September MTD Rainfall and Temperatures



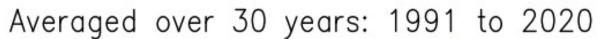
## Boston/Norton MA WEATHER FORECAST OFFICE

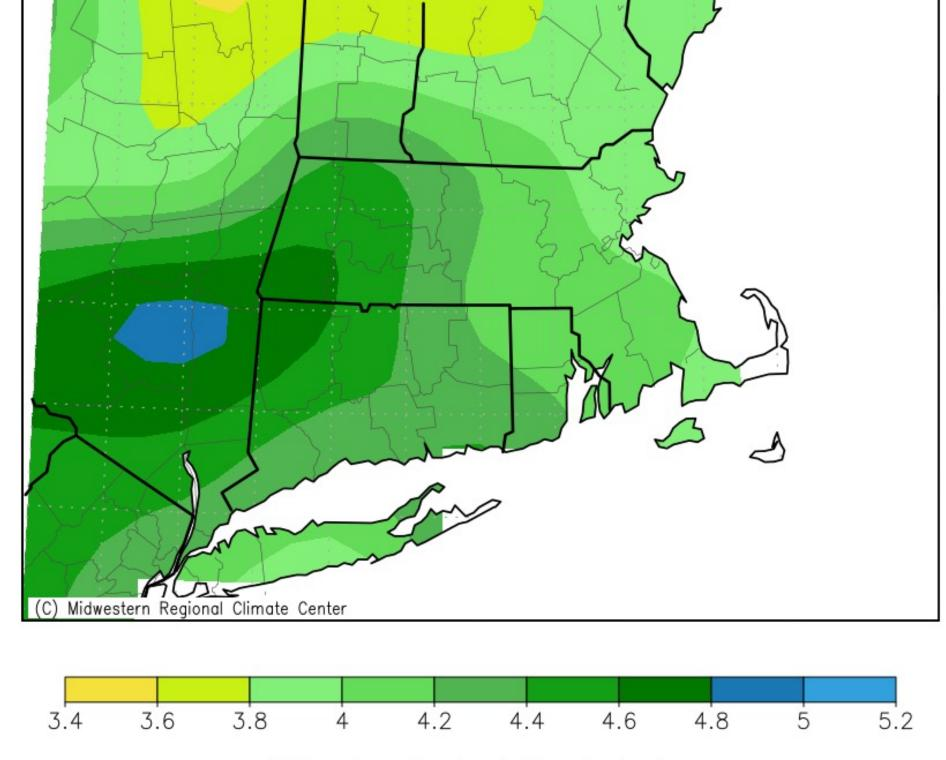
### Portions of RI have already exceeded their monthly normal precipitation for September

Accumulated Precipitation (in) September 1, 2022 to September 7, 2022



Accumulated Precipitation (in): September 1 to September 30



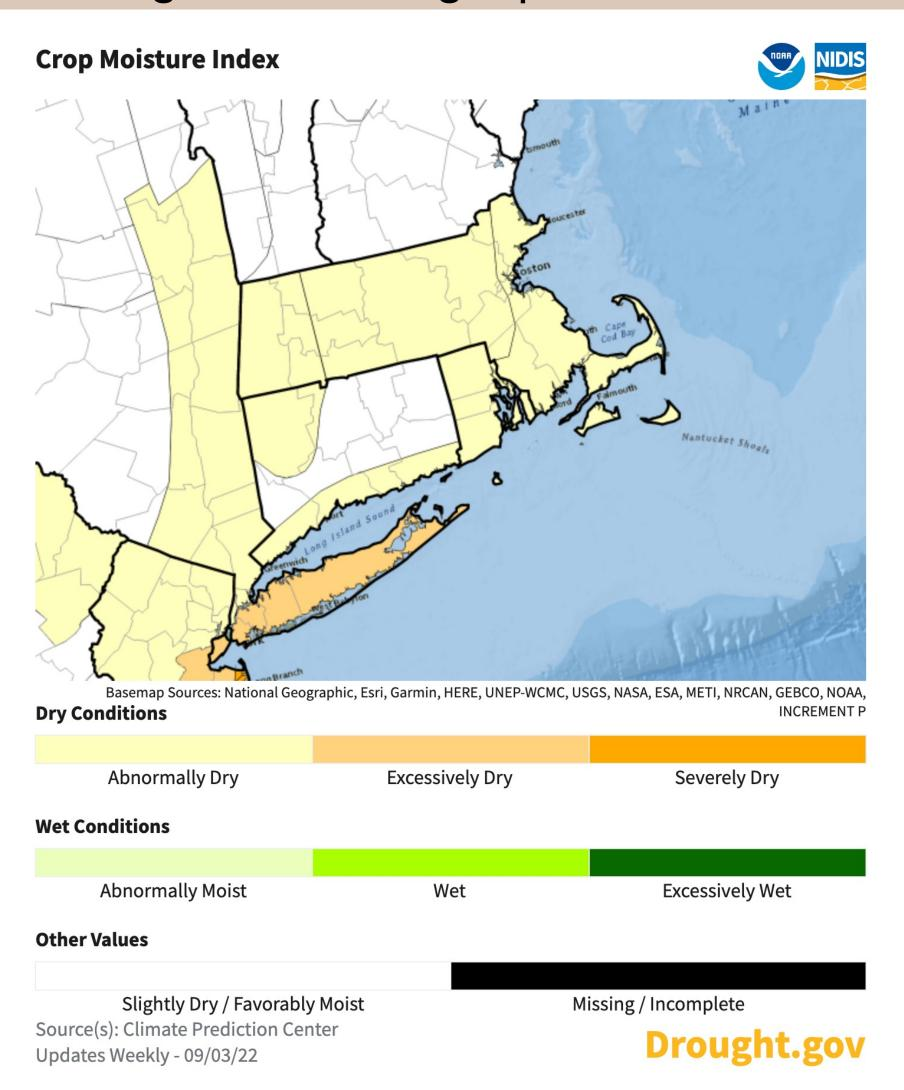


Midwestern Regional Climate Center

### Crop Moisture Index

#### Valid through Week ending September 3rd





CMI for RI: -0.81 Slightly Dry No longer meets Drought Advisory threshold

### Palmer Drought Index



Issues remain with the calculations of the Palmer Drought Severity Index Values continue to be too dry across the region

Feedback from CPC: Calculations will improve over the next few weeks. Current calculations are

better, but use with caution. More work to be done on program.

Latest CPC PDSI calculation: -4.05 (Extreme Drought)

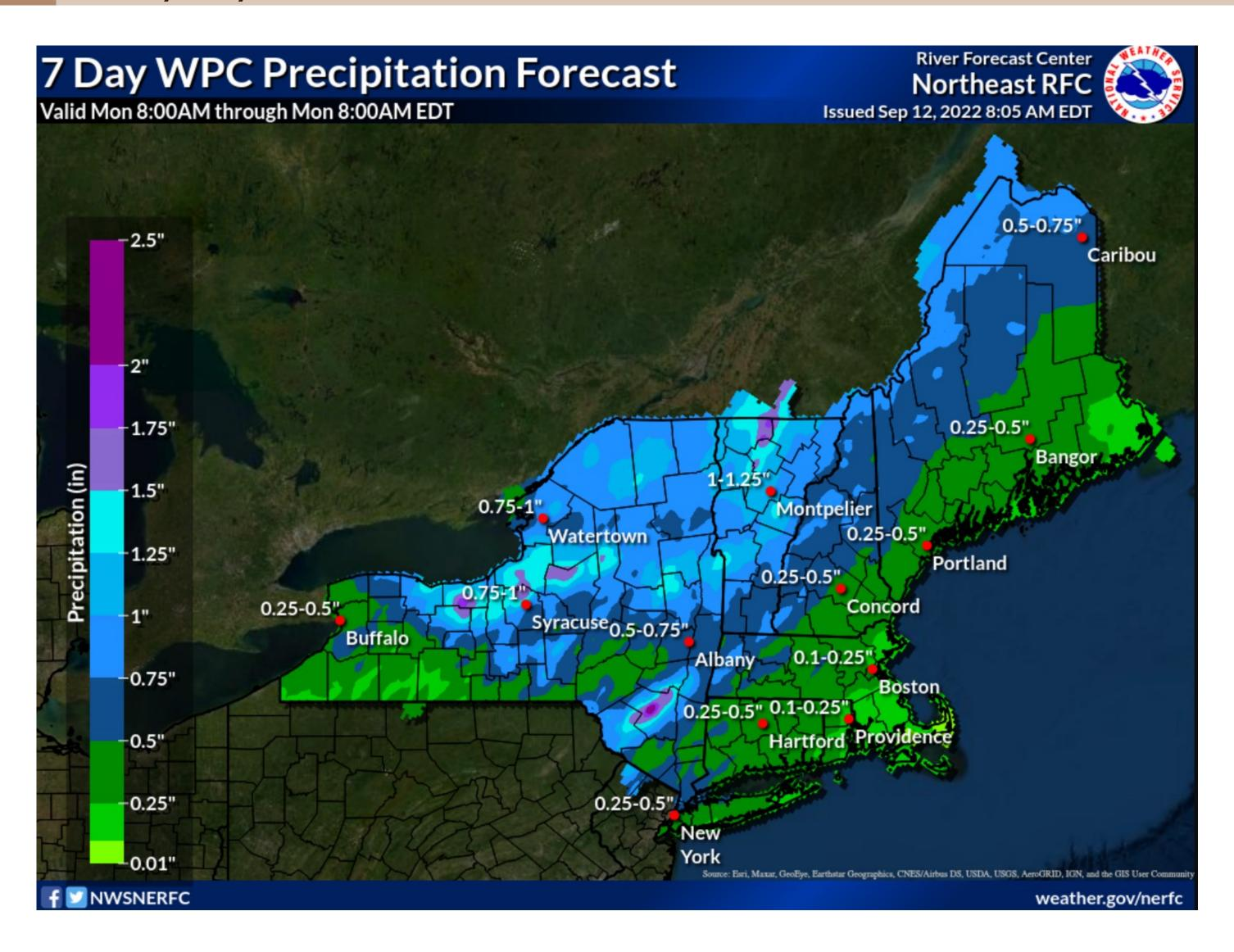
Conservative approach to allow for dry bias/margin of error: Between -2.5 and -3.0 (Moderate to Severe Drought)

Corresponding Drought Phase for this Index: Drought Advisory/Watch

### Forecast Through 8 am Monday Sep 19

Mostly Dry Over the next Week





# Forecast through next Monday (Mainly Consists of Rainfall expected today)

Showers and thunderstorms possible through this evening.

Drying trend ensues with more seasonable temperatures expected through the end of the week

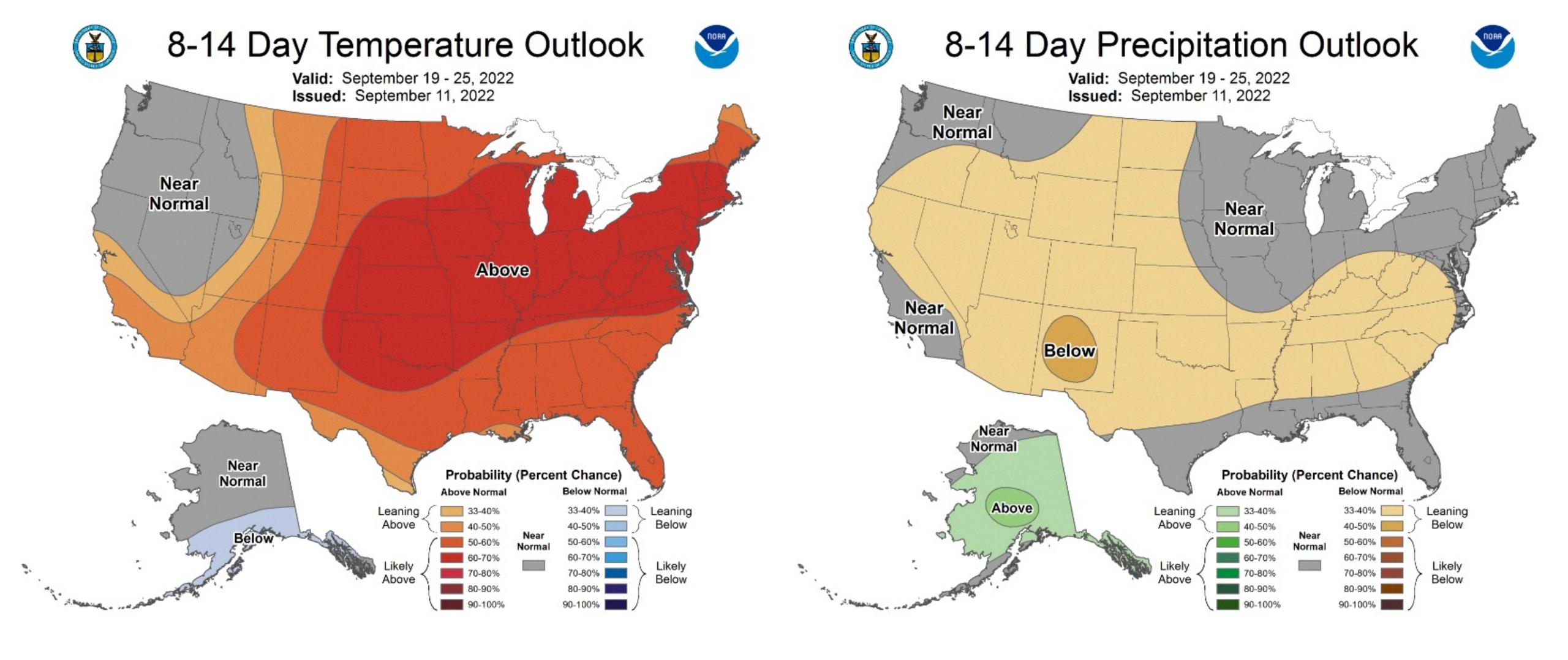
Slightly above normal temperatures return this weekend.

Next chance for substantial precipitation won't be until early next week.

### CPC 8-14 Day Outlook

September 19-25 2022





### CPC Outlook for Sep/Oct/Nov



## Boston/Norton MA WEATHER FORECAST OFFICE

